

INDICATOR: Changes in greenhouse gas emissions

Startegic Direction: Reduce Threats

Target: 6. By 2015, plans for climate change mitigation are developed and implemented and contribute to Ontario's target to reduce greenhouse gas emissions by 6 per cent below 1990 levels.

Theme: Pressures on Ontario's Biodiversity — Climate Change

Previous version: Changes in greenhouse gas emissions 2015.

Background Information

Greenhouse gases (GHG) from human activities trap heat in the atmosphere and are the most significant driver of observed climate change (IPCC 2014). The link between climate change and biodiversity has long been established, with climate change affecting ecosystems and species ability to adapt, thereby increasing the loss of biodiversity. Climate change can alter the timing of species' life cycle events, change species distributions, impair trophic networks and ecosystem functioning, and in the worst cases result in species extinctions (Bellard et al. 2012; IPCC 2014). Conversely, nature-based climate solutions such as large-scale protection and restoration of ecosystems, can reduce atmospheric GHG through sequestration and can enhance ecosystem resilience to the residual effects of climate change while providing co-benefits to society.

Given the actual and projected impacts of climate change on biodiversity, the Ontario Biodiversity Strategy (OBS) 2011 established a target for the development and implementation of plans for climate change mitigation that would contribute to the reduction of GHG emissions by 6% below 1990 levels by 2015 (OBS 2011). The OBS greenhouse gas emission reduction target for 2015 was adopted from the target established for 2014 by the Ontario government at the time (OMOE 2007). To continue progress toward mitigating impacts of climate change, the province released its 2018 Made-in-Ontario Environment Plan committing to a revised GHG target for 2030 to reduce emissions by 30% below 2005 levels (OMECP 2018). Ontario's most recent emissions target aligns the province with Canada's federal emissions commitment for 2030 under the Paris Agreement (OMECP 2018).

This indicator assists with reporting on progress in achieving the Ontario Biodiversity Strategy 2015 target for developing and implementing climate change mitigation projects to contribute to GHG emission reduction. The Changes in Greenhouse Gas Emissions indicator allows tracking of ongoing trends in total emissions and provides insights on the relative contribution of various sectors to Ontario's GHG emissions through time. The 2018 Environment Plan provides a summary of past and projected GHG emission reductions for Canada and Ontario and highlights the province's path to meeting the 2030 target and beyond (OMECP 2018).

Data Analysis

Information about GHG emissions in Ontario can be found in Environment and Climate Change



Canada's National Inventory Report 1990–2018: Greenhouse Gases Sources and Sinks (2020). Canada's National Inventory Report is prepared and submitted annually to the United Nations Framework Convention on Climate Change (UNFCCC). The inventory emission estimates are reported by totals aggregated at the provincial and sectoral levels. Some of the GHGs reported on include: carbon dioxide (CO2), methane (CH4), nitrous oxide (N2O), sulphur hexafluoride (SF6), perfluorocarbons (PFCs), hydrofluorocarbons (HFCs) and nitrogen trifluoride (NF3).

Environment and Climate Change Canada is responsible for the preparation and submission of the National Inventory Report to UNFCCC. Data for GHG emissions have been calculated annually since 1990. Emissions data for Ontario were categorized into the following six sectors: transportation, industry, buildings, electricity, agriculture and waste (Table 1). Emission data for Ontario from 1990 to 2018 were plotted against the OBS target for 2015 and Ontario's 2030 emission target (Figure 1). Planned emission reductions in 2030 by sector can be found in Ontario's Environment Plan (OMECP 2018). The proportions of GHG emissions by sector for 2018, as well as the percent change in GHG emissions by sector between 2009 and 2018 are presented in Figures 2 and 3.

Table 1. Sector descriptions for sources of greenhouse gas emissions (Source: OMOECC 2014).

Transportation	The combustion of fossil fuels such as diesel, gasoline and propane by passenger and commercial vehicles on and off roads, as well as rail and Ontario's share of domestic marine and air travel.
Industry	Some industrial processes and stationary combustion of fossil fuels such as coke, natural gas and coal used in mining; pipelines; construction; greenhouses; production of cement, iron and steel, chemicals, paper and wood products; and other manufacturing.
Buildings	The combustion of fossil fuels such as natural gas in residential, commercial and institutional buildings for space and water heating.
Electricity	Generating electricity and heat by electric utilities using fossil fuels such as natural gas.
Agriculture	Enteric fermentation, manure management and fertilizer application.
Waste	Solid waste disposal on land, wastewater handling and waste incineration.

Pressures on Biodivesity



Results

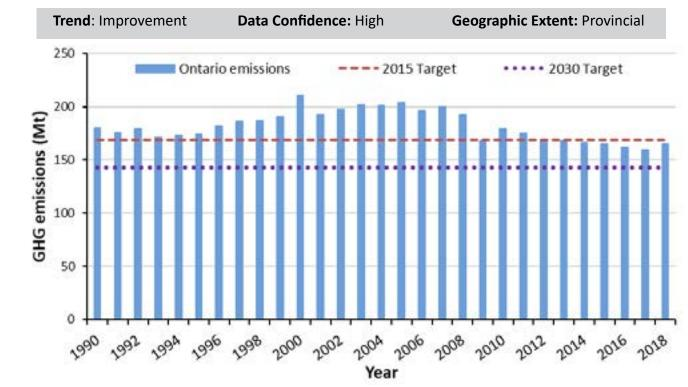


Figure 1. Greenhouse gas emission summary for Ontario 1990–2018 with Ontario Biodiversity Strategy emission target for 2015 and Ontario's target for 2030 of 30% below 2005 levels (Sources: Environment and Climate Change Canada 2020 NIR report and 2018 Made-in-Ontario Environment Plan).

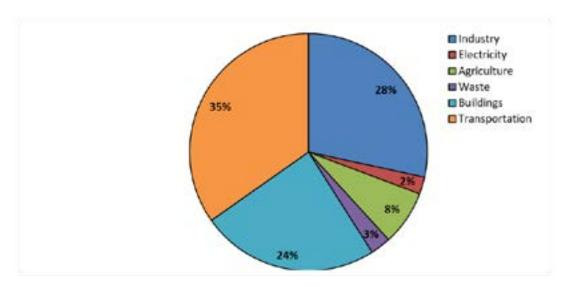


Figure 2. Greenhouse gas emissions in Ontario by sector 2018. Sectors indicated in the legend are represented in the pie chart in clockwise order, starting with Industry in the top right quadrant (Source: Environment and Climate Change Canada 2020).



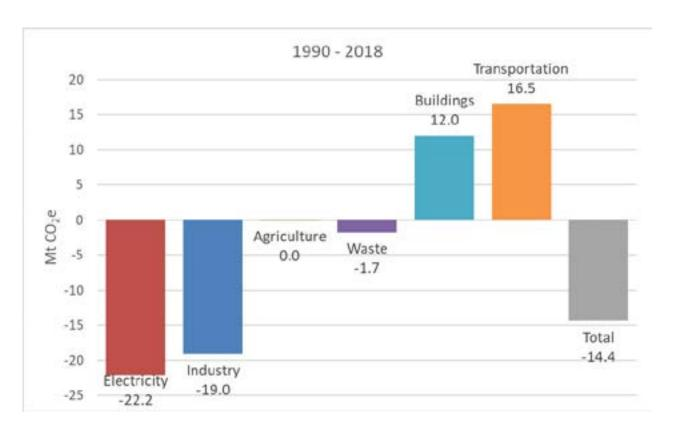


Figure 3. Changes in Ontario's greenhouse gas emissions by Sector 1990–2018. (Source: Environment and Climate Change Canada 2020 NIR report)

Status

• Since the OBS 2015 target was established, the province has iteratively developed and implemented policies and programs to directly or indirectly reduce GHG emissions. Some of the policies and programs that have been enacted since the establishment of the OBS target include: Go Green: Ontario's Climate Change Action Plan (2007)*; The Big Move Transportation Plan (2008); Green Energy Act (2009); Building Code Amendments (2020); Ending Coal for Cleaner Air Act (2015)*; Ontario's Climate Change Strategy (2015)*; Ontario's 2016-2020 Climate Change Action Plan (2016)*; Climate Change Mitigation and Low-carbon Economy Act (2016)*; as well as a number of supporting plans at the provincial, regional and municipal levels. The Cap and Trade Cancellation Act (CTCA), 2018 repealed the Climate Change Mitigation and Low Carbon Economy Act, 2016. The CTCA triggered a requirement for the minister to prepare a climate change plan, which is embedded in the province's 2018 Environment Plan (OMECP 2018).

*note: these policies/programs have been repealed

GHG emissions in Ontario grew from 1990 to the early 2000s, then stabilized and
declined in recent years. Since 1990, total annual emissions in Ontario have declined by
approximately 8%, or 14 million tonnes (Mt). The greatest reductions in emissions during
that period were in the electricity (22 Mt or 85% reduction) and industry (19 Mt or 29%)
sectors. The large reduction in GHG emissions from the electricity sector is attributable to

Pressures on Biodivesity



the phasing out of coal-fired electricity generation in the province, while the reduction in the industrial sector is attributable to improvements in efficiency and structural changes in the sector.

- Since 2015 total GHG emissions have continued to decline in Ontario; however, emissions in 2018 increased in part due to a colder winter, manufacturing, road traffic etc.
 Emissions from certain sectors, including the transportation and building sectors continue to increase.
- In 2015 Ontario's total GHG emissions were 165 Mt. The Ontario Biodiversity Strategy 2015 target to reduce GHG emissions by 6% below 1990 levels was achieved (in 2015, Ontario's total GHG emissions were 165 Mt compared to 177Mt in 1990).

Links

Related Targets: N/A

Related Themes: N/A

Web links

National inventory report: greenhouse gas sources and sinks in Canada. http://www.publications.gc.ca/site/eng/9.506002/publication.html

Ontario Ministry of the Environment, Conservation and Parks. https://www.ontario.ca/page/ministry-environment-conservation-parks

Ontario Ministry of Natural Resources and Forestry http://www.ontario.ca/ministry-natural-resources-forestry

United Nations Framework Convention on Climate Change https://unfccc.int/process-and-meetings/transparency-and-reporting/reporting-and-review-under-the-convention/greenhouse-gas-inventories-annex-i-parties/national-inventory-submissions-2019

Environmental plan https://www.ontario.ca/page/made-in-ontario-environment-plan

References

Bellard, C., C. Bertelsmeier, P. Leadley, W. Thuiller, and F. Courchamp. 2012. Impacts of climate change on future biodiversity. Ecology Letters 15:365-367.

Environment and Climate Change Canada. (2019). National Inventory Report 1990–2017: Greenhouse gas sources and sinks in Canada. [Available at: http://www.publications.gc.ca/site/eng/9.506002/publication.html]

IPCC. 2014. Summary for policymakers. pp. 1-32 In [Field, C.B., V.R. Barros, D.J. Dokken, K.J. Mach, M.D. Mastrandrea, T.E. Bilir, M. Chatterjee, K.L. Ebi, Y.O. Estrada, R.C. Genova, B. Girma, E.S. Kissel, A.N. Levy, S. MacCracken, P.R. Mastrandrea, and L.L. White (eds.)]Climate



change 2014: impacts, adaptation, and vulnerability. Part A: Global and sectoral aspects. Contribution of Working Group II to the Fifth Assessment Report of the Intergovernmental Panel on Climate Change. Cambridge University Press, Cambridge, U.K.

Ontario Biodiversity Council. 2011. Ontario's biodiversity strategy, 2011: renewing our commitment to protecting what sustains us. Ontario Biodiversity Council, Peterborough, ON.

Ontario Ministry of the Environment (OMOE). 2007. Go green: Ontario's action plan on climate change. Queen's Printer for Ontario, Toronto, ON.

Ontario Ministry of the Environment and Climate Change (OMOECC). 2014. Ontario's Climate Change Update 2014. Queen's Printer for Ontario, Toronto, ON.

Ontario Ministry of the Environment and Climate Change (OMOECC). 2016. Ontario's Five Year Climate Change Action Plan 2016-2020. Queen's Printer for Ontario, Toronto, ON.

Ontario Ministry of the Environment, Conservation and Parks (MECP). 2018. Preserving and Protecting our Environment for Future Generations: A Made-in-Ontario Environment Plan. Queen's Printer for Ontario.

Citation

Ontario Biodiversity Council. 2021. State of Ontario's Biodiversity [web application]. Ontario Biodiversity Council, Peterborough, Ontario. [Available at: http://ontariobiodiversitycouncil.ca/sobr (Updated: June 2, 2021)